## MINISTRY OF ECONOMIC DEVELOPMENT AND INVESTMENTS OF THE REPUBLIC OF ARMENIA

## INDICATOR OF ECONOMIC ACTIVITY, 2013-2017, march, percent



2013

2014

2015

2016

2017

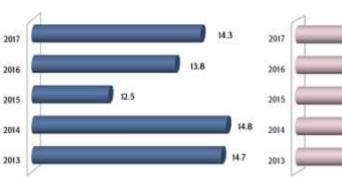
IEA, compared to the same period of the previous year, %

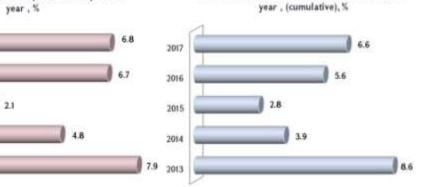
IEA, compared to the same period of the previous

96.1

2016

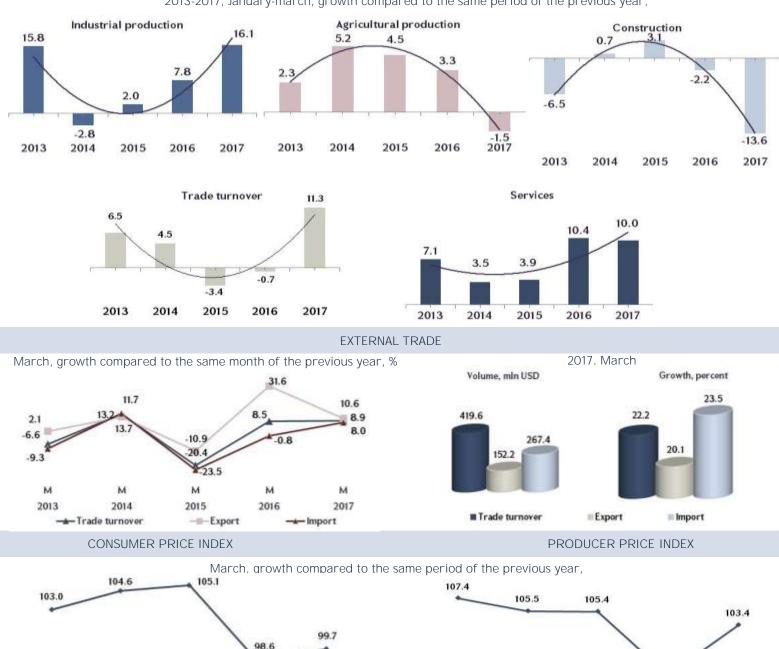
2017





## PRODUCTION AND SERVICES

2013-2017, January-march, growth compared to the same period of the previous year,

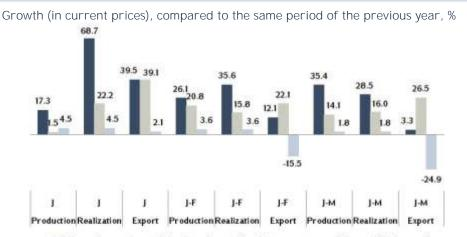


2013

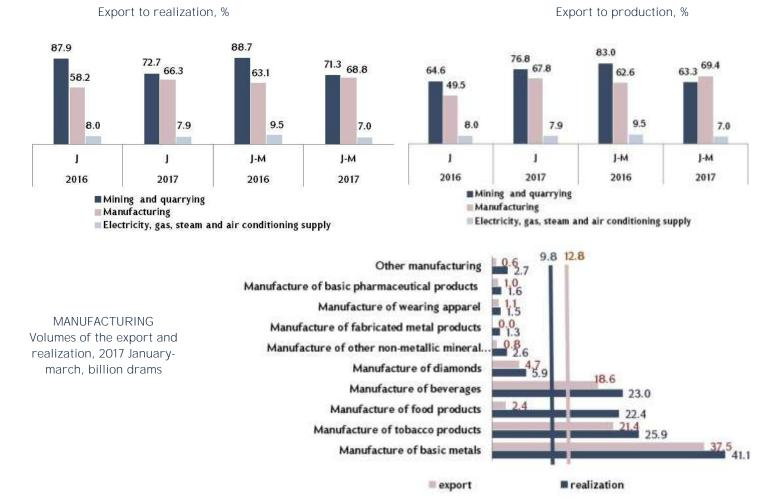
2014

2015

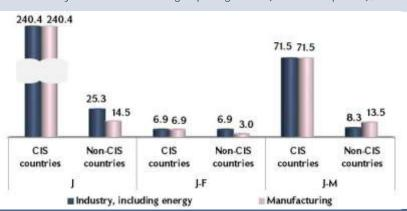
## OPERATIONAL INFORMATION OF THE MONITORING OF INDUSTRIAL ORGANIZATIONS IMPLEMENTED BY THE MINISTRY OF ECONOMIC DEVELOPMENT AND INVESTMENTS



Mining and quarrying Manufacturing Electricity, gas, steam and air conditioning supply



Industry and manufacturing export growth (in current prices), %



SOURCE: NATIONAL STATISTICAL SERVICE OF RA, www.armstat.am