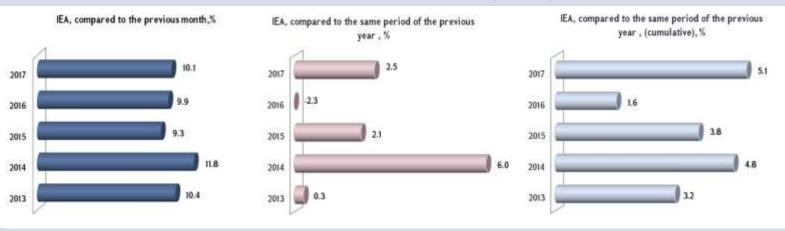
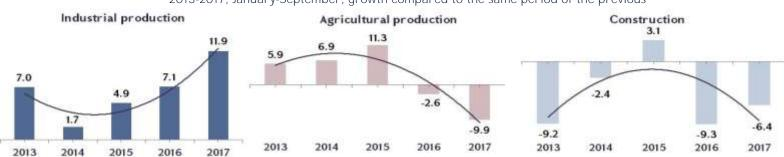
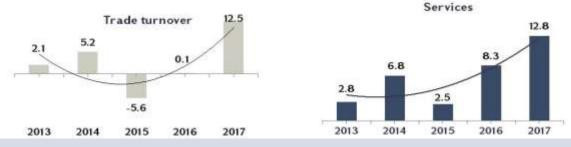
INDICATOR OF ECONOMIC ACTIVITY, 2013-2017, September, percent



PRODUCTION AND SERVICES

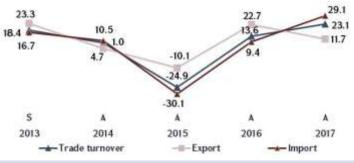
2013-2017, January-September, growth compared to the same period of the previous



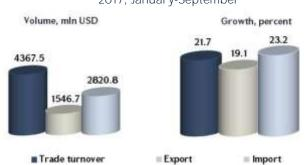


EXTERNAL TRADE

September, growth compared to the same month of the previous



2017, January-September



CONSUMER PRICE INDEX

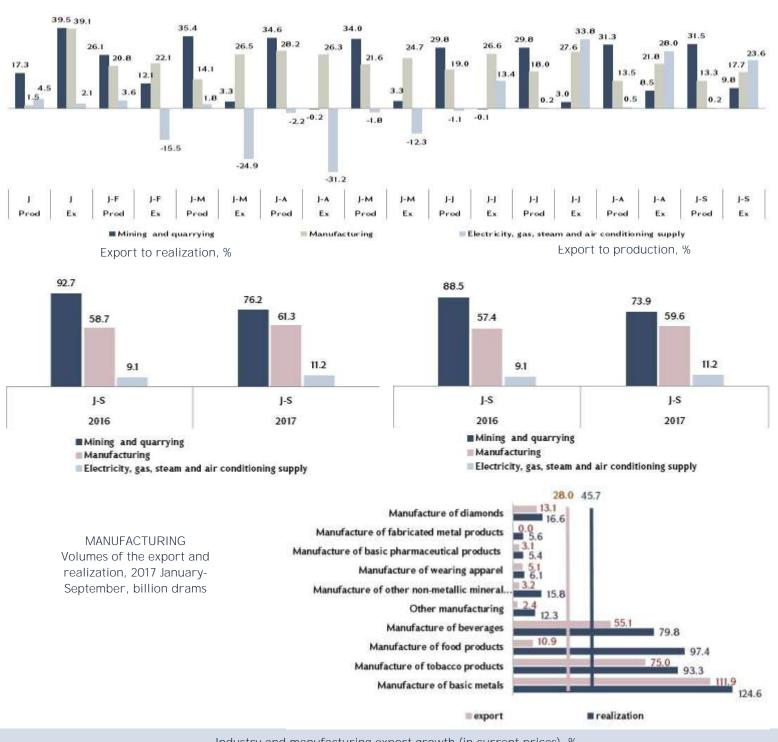
PRODUCER PRICE INDEX

January-September, growth compared to the same period of the



OPERATIONAL INFORMATION OF THE MONITORING OF INDUSTRIAL ORGANIZATIONS IMPLEMENTED BY THE MINISTRY OF ECONOMIC DEVELOPMENT AND INVESTMENTS

Growth (in current prices), compared to the same period of the previous year, %



Industry and manufacturing export growth (in current prices), %

